Specifications NBX-7000

General Function	Separation of strain and temperature measured in single fiber, PPP-BOTDA / BOTDR / TW-COTDR / COTDR							
Function	PPP-BOTDA					TW-COTDR		
Laser Wavelength	1550 ±2 nm					1530 nm ~ 1560 nm		
Distance Range	50m, 100m, 250m, 500m, 1km, 2.5km, 5km, 10km, 25 km							ı
Measurement Frequency Range	9~13 GHz					192300~196000 GHz		
Range of Strain Measurements	-30,000 to +40,000 με (-3% to +4%)					-15,000 to +20,000 με (-1.5% to +2%)		
Measurement Frequency Scan Step	1, 2, 5, 10, 20, 50 MHz					100, 200, 250, 500 MHz		
Readout Resolution	5 cm (default), 1 cm (minimum)							
Sampling Points	600,000 (default), 3,000,000 (maximum)							
Hardware Average Count Settings	$2^5 \sim 2^{16}$ times							
Average Count Settings	$2^5 \sim 2^{23}$ time					es		
Pulse Width	0.5 ns	1 ns	2 ns	5 ns	10 ns	0.5 ns	1 ns	2 n
Spatial Resolution	5 cm	10 cm	20 cm	50 cm	100 cm	5 cm	10 cm	20 c
Dynamic Range ⁽¹⁾	1 dB	1.5 dB	3 dB	3 dB	6 dB	1 dB	3 dB	6 d
Max. Measurement Distance (2)	1 km	2 km	5 km	10 km	20 km	1 km	10 km	20 k
Optical Budget ⁽¹⁾⁽⁸⁾	2 dB	5 dB	7 dB	8 dB	10 dB	2 dB	5 dB	7 dl
Measurement Accuracy (σ) ⁽³⁾⁽⁴⁾	15 με / 0.75°C 7.5 με / 0.35 °C					0.5 με / 0.05 °C		
Repeatability $(\sigma)^{(3)(4)(5)}$	10 με / 0.5 °C 5 με / 0.25 °C					0.2 με / 0.01 °C		
Measurement time (6)(7)	5 seconds (minimum)					60 seconds (minimum)		
Measurement Accuracy for Hybrid mode ⁽⁹⁾	10 με / 0.5 °C							
Measurement Repeatability for Hybrid mode ⁽⁹⁾	5 με / 0.25 °C							
Input-output Fiber	Single mode optical fiber							
Fiber connector	FC-APC / SC-APC (factory option)							
Suitable Fiber	Single mode optical fiber							
Power Supply	AC100~240V 50/60Hz 250VA							
Laser Class	Class 1 (IEC60825-1: 2001)							
Dimensions / Weight	approx. 456 (W) × 485 (D) × 286 (H) mm / 30 kg							
Operating Temperature	10~40 °C, Humidity below 85% (no dew condensation)							
Storage Temperature	0~50 °C							
Place of Production	Japan							

- (1) Based on 2 of avarage cycles (TW-COTDR) / Based on 2 of avarage cycles in progressive measurement mode (PPP-BOTDA).
 (2) Based on avarage fiber loss of 0.3 dB/km using single mode fiber (UV-coated).
 (3) Based on the measurement of strain free, UV coated fiber.
 (4) Based on the measurement of strain free, UV coated fiber and in constant temperature environment.
 (5) The maximum standard deviation of measurement value in 5 consecutive measurements for 100 consecutive points.
 (6) The settings of 50 m distance range, 2 ocunt settings, 41 scanning steps excluding the time for Pulse Adjustment.
 (7) The settings of 50 m distance range, 2 count settings, 401 scanning steps excluding the time for Pulse Adjustment.
 (8) Within the allowable range adjusted by the optical power excluding the case of nonlinear phenomena.
 (9) The measurement mode of PPP-BOTDA and TW-COTDR used with conditions of (1)-(8) applied.
 (1)-(5) are all based on a frequency scan step of 5 MHz for PPP-BOTDA and with Pulse Adjustment and Auto Frequency Adjustment on.

Failed analysis points: Due to nature of Rayleigh scattering, the correlation of optical spectrums between two measurements may be lost at some locations. As a consequence, at those points, data analysis fails. This reflects the current limitations of the technology. Neubrex offers tools for recovering failed points data, however, their correctness cannot be ensured.

High speed measurements: The high speed capabilities are available for Brillouin type measurements only

*Specifications are subject to change without notice

Contact Address

Neubrex Co., Ltd.

Sakae-machi-dori 1-1-24, Chuo-ku, Kobe, Hyogo 650-0023, Japan

Tel: +81-78-335-3510 Fax: +81-78-335-3515


(20130710)

When every point of the optical fiber is a sensor

Neural Optical Fiber Scope NEUBRESCOPE NBX-7000



Now operated from laptop computer for easy in-field use



Measure & separate strain and temperature

Measurement mode: PPP-BOTDA / TW-COTDR


Spatial resolution: **5 cm** / Sampling resolution: **1 cm**

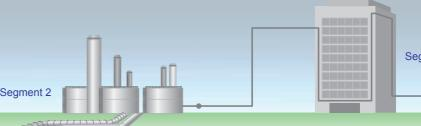
Repeatability of strain measurement: 5 µE (Hybrid mode)

Repeatability of temperature measurement: **0.25** °C (Hybrid mode)







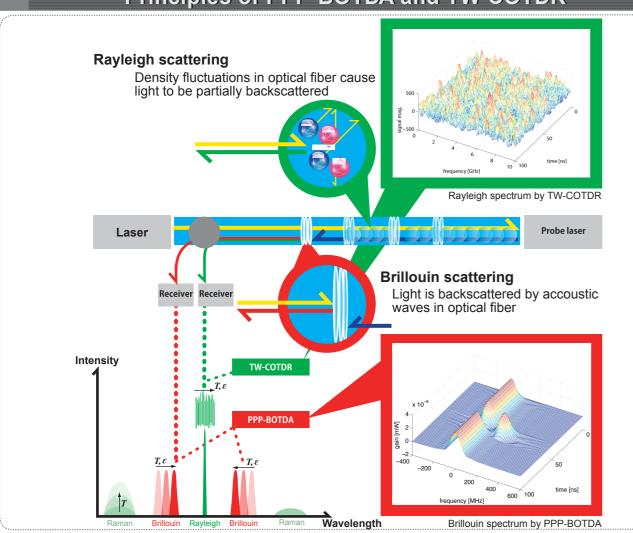


Segment 3

features

- · First ever, hybrid technology combining Brillouin and Rayleigh backscatterings in single system
- · Measurement of strain and temperature at each point in any single mode optical fiber
- Identification and separation of strain and temperature changes

Principles of PPP-BOTDA and TW-COTDR



The NBX-7000 hybrid sensing system combines advantages of both Brillouin and Rayleigh backscattering phenomena. The Brillouin sub-system employs the breakthrough technology of Pulse Pre-Pump Brillouin Optical Time Domain Analysis (PPP-BOTDA) while the Tunable Wavelength Coherent Optical Time Domain Reflectometry (TW-COTDR) is used in Rayleigh sub-system. For standard, single-mode fiber the hybrid system provides frequency shifts for Brillouin and Rayleigh scatterings. As both shifts are function of strain and temperature, their separation is required. It removes the influence of temperature on strain, and vice versa, and allows one to obtain pure strain and temperature values.

Strain and temperature separation equations

$$\Delta \varepsilon = D_{II} \, \Delta v_B + D_{I2} \, \Delta v_R$$

$$\Delta T = D_{21} \, \Delta V_B + D_{22} \, \Delta V_R$$

 $\Delta \varepsilon$: strain change

 ΔT : temperature change

 Δv_R : frequency shifts for Brillouin scattering

 Δv_R : frequency shifts for Rayleigh scattering

 D_{11}/D_{12} : strain-frequency coefficients for Brillouin and Rayleigh scattering

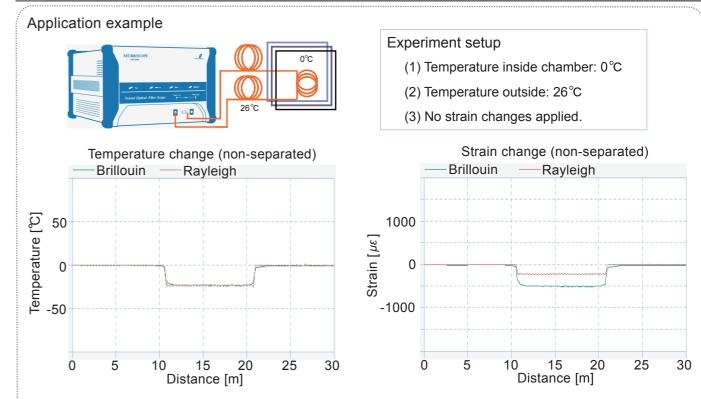
temperature-frequency coefficients for Brillouin and Rayleigh scattering

Software

NeubreScope NBX-7000 is equipped with specialized software, for performing measurements (NeubreScope GUI) and advanced data analysis (Neubrex Advanced Data Analysis Studio). Main features include:

- Position and lengths adjustments of the fiber for valid comparison and trend analyses
- · Filtering, offset removal, and regions mapping functionality
- Open Architecture (OA), allows user to customize, automate, and extend the standard capabilities of the software

Measure and separate strain and temperature



Using Brillouin or Rayleigh scattering only, it is impossible to determine whether measured frequency shift is due to change in strain and/or temperature (upper figures). The NBX-7000

